

Submission Entry Form

This PDF is not the final submission. It is for reference only. It is meant to help you review all questions and prepare your answers ahead of time. You must fill out the online form to enter. Please note that the form must be filled out in English only.

01/Idea

No more than 140 characters

Project Name

02/ Idea

No more than 140 characters

Project Short Description

03/ Solution

Submission Category

Choose one or more of the following 3 categories

Products

Services

Design systems

04/ Contact Information

Note: Fill only the option that applies to your submission

Individual Submission

First Name

Last Name

Team Submission

Lead Applicant First Name

Lead Applicant Last Name

Team Member 1 First Name

Team Member 1 Last Name

+ Add more

05/ Information About Your Institution

CUMULUS Member Institution Name

Country

Division / Department / Degree Name

06/ Information About Your Faculty/Course Advisor

This section is optional.

First Name

Last Name

+ Add more

07/ Information About Your Stakeholders

If applicable, please list participating companies and/or organizations/ communities in your project.


Public Organization

Private Company	
NGO	
Other	

08/ Overview About Your Solution

(500 words or less)

Please give the jury a brief idea about your entry solution. Questions you may consider to include: What opportunity was the project addressing? Who were you designing for? What was your research process? What was the intended impact?



09/ Project Images

(At least one (1) and maximum of five (5))

Upload images that best illustrate your project and, if possible, the process and intended impact of your work. Project Images must be either JPEG, GIF or PNG formats. The maximum image dimension is 3000 pixels tall or wide and the maximum individual file size is 15MB.

Image Name

Clearly name your images as follows. See format examples below: *ProjectName_01.filetype ProjectName_02.filetype*

Image Caption

Write a short description for each image in no more than 140 characters. *ProjectName Caption 01 ProjectName Caption 02*

Upload Files

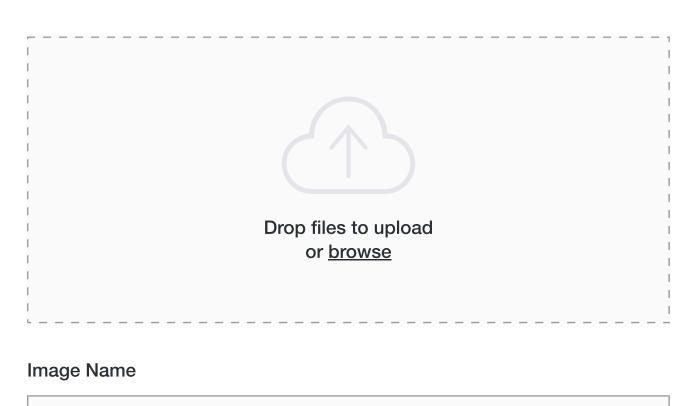



Image Caption No more than 140 characters

+ Add files



Cancel

10/ Project Video

Optional

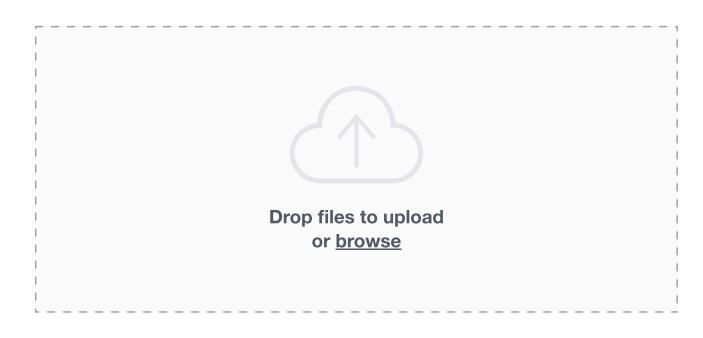
Tell us the story behind your project in no more than 2 minutes; How you approach, it is up to you!

Length: 2 minutes or less Max file size: 200M Video ratio: 16:9 Resolution: FullHD 1920×1080 Format: mp4

Note: Do not include any copyrighted music in your material.

We also recommend the use of captions in your video (English)

Upload Files



Upload files

Cancel

11/ Project Social Media

Optional

Project Website

Project Instagram

Project Facebook

Project Twitter

Other

Submit